California Colleges. edu

Chabot Area Counseling Collaborative

November 3, 2023





Meet the NorCal Bay Area Support Team



Darice Ingram
Director,
Engagement and
Implementation
Norcal/Bay



Lisa Andrews-Swartzlander Lead School Counselor in Residence



Ying Lo-Khang Senior Manager, Engagement & Implementation



Shannon Coskran Senior Manager, Engagement & Implementation



Olivia Lopes
Training Manager



California College Guidance Initiative

Who We Are

- Manager of CaliforniaColleges.edu, the State of California's official college and career planning platform
- A **legislatively-designated**, authorized service provider to all California school districts (California Education Code 60900.5)
- A crucial component of California's
 Cradle-to-Career System, as established
 by AB 132 and funded by Proposition 98

Who We Are Not

- A vendor
- A grant-funded program





What We Do

CaliforniaColleges.edu is free to all public school districts that serve 6th-12th grade students in California.

- We provide college and career planning tools to students and educators through CaliforniaColleges.edu.
- We connect California systems, including integrations with all three public higher education systems (CCC, CSU, UC) and the California Student Aid Commission (CSAC).
- We partner with school districts to bring high school students' transcript data to CaliforniaColleges.edu.





Chabot Area Counseling Collaborative Districts



Partner Districts	Onboarding Districts
San Leandro Unified School District '23	Fremont Unified School District
Oakland Unified School District '23	Newark Unified School District
San Lorenzo Unified School District '23	Emery Unified School District
Hayward Unified School District '18	Engagement Started
New Haven Unified School District '23	Castro Valley Unified School District



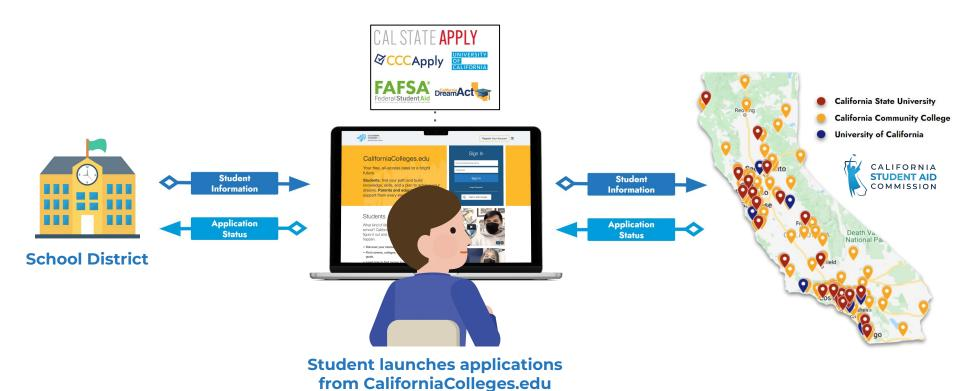
What is CaliforniaColleges.edu?

The state of California's official college and career planning platform.





Connecting California's Systems



Financial Aid Tools





Financial Aid Tools

We provide <u>students</u> with:



We provide <u>educators</u> with:





The Financial Aid Tools





Alignment to Financial Aid State Policies



Financial Aid Education for High School Students (EC 51225.8)

Established by AB 2015 (2018), districts are required to ensure that each student receives information about how to complete and submit FAFSA or CADAA, prior to entering Grade 12.

- ▶ **Aligns to**: CaliforniaColleges.edu Grade 11 Financial Aid Lessons for Students
- ▶ **Aligns to**: CaliforniaColleges.edu Financial Aid Lesson Completion Report for Educators



Universal FAFSA/CA Dream Act Applications (EC 51225.7)

Established by AB 469 (2021), districts are required to confirm that each 12th grade student has completed their financial aid application or has been opted out by a parent/legal guardian.

- ▶ **Aligns to**: CaliforniaColleges.edu Grade 12 Financial Aid Lessons for Students
- ▶ **Aligns to**: CaliforniaColleges.edu FAFSA/CADAA Application Integration
- ▶ **Aligns to**: CaliforniaColleges.edu FAFSA/CADAA Status report for Educators



Steps for linking applications

In order to link accounts and create the connection that results in actionable data for students and educators, the following key steps are required:



- Student signs-in to CaliforniaColleges.edu
- While the application window is open, the student launches their FAFSA or CADAA from CaliforniaColleges.edu
- Student signs in to their FAFSA or CADAA account using a <u>personal</u> email

Steps 1 & 2 are the same for CCC, CSU, UC, FAFSA and CADAA applications At Step 3, the student signs in to their account for the respective system



Let's Explore Together

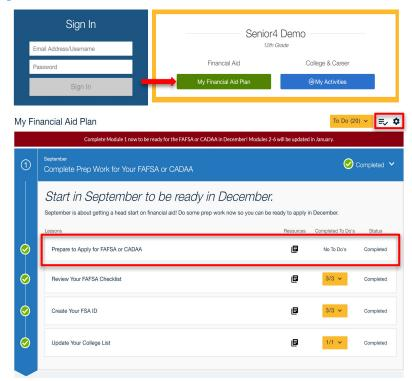
Use the next few minutes to explore the platform as a student

Go to CaliforniaColleges.edu and click Login

- Log In to the Demo Account below
- User Name: senior4@demo.edu Password: Pass12345

Click the green My Financial Aid Plan button.

- Click on module 1 "Complete Prep Work for Your FAFSA or CADAA".
- Click through the lesson Prepare to Apply for FAFSA or CADAA.
- Click the checklist icon () at the top right hand corner, and review the checklist.
- Click the **gear icon** (a) at the top of the page to the right of the **financial aid checklist icon**. Then click **all grades**. Now you are able to see all the financial aid modules available to 6th-10th and 11th graders.



2

Financial Aid Reporting Tools Demo






Platform Demonstration

Experience CaliforniaColleges.edu platform functionalities from the Educator perspective like you saw in the demonstration

Demo Account



12th Grade Account

User Name: counselor@demo.edu

Password: Pass12345

Support for Districts





6th-12th Grade Lesson Plans

CaliforniaColleges.edu Lessons have been crosswalked to the Common Core Standards 2017, ACSA Mindset & Behavior Standards, CCSS College & Career Readiness benchmarks, AVID Standards, and the California T-SEL competencies.




Lessons Action Plan



MTSS Mapping

CaliforniaColleges.edu MTSS Lesson & Activities Action Plan



Did you know....



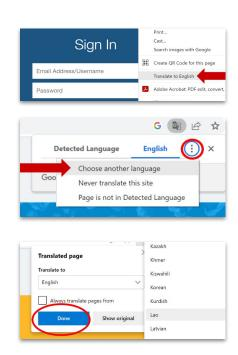


Translation features

CaliforniaColleges.edu is available in the language of the user's choice.

Use these step to use Google Translate on CaliforniaColleges.edu:

- Step 1: From any screen on CaliforniaColleges.edu, right click and select 'Translate to [...]" from the dropdown.
- Step 2: Google Translate box will open at the top of your screen. Click on the **three dots icon**, then 'Choose another language'
- Step 3: **Select the language you want from the drop-down**, then click "**Done**":





Tools for Parents

CaliforniaColleges.edu empowers parents to take an active role in their child's college and career planning

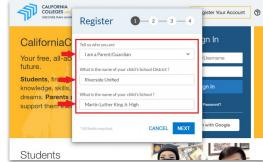




Parent Accounts for Partner Districts

Parents can VIEW their student's activity on CaliforniaColleges.edu when they register their account.

- Student must have a registered account before the parent can create one
- Many districts only create accounts for their middle and high school students, which may or may not include 6th grade.
- To register a parent account they will need to know their student's school ID number
- CaliforniaColleges.edu is translatable in multiple languages







Resources - Exit Survey



https://bit.ly/46YJxTc

Questions?





Appendices


- About AB 132 and the Cradle-to-Career Data System learn about the role of CaliforniaColleges.edu in the State's data system
- CaliforniaColleges.edu Resource Hub a single site that compiles resources for students, parents and educators, including step-by-step informational guides to support use of the tools, video demonstrations, and testimonials from those who've used platform
- Virtual Training Series for Administrators and Counselors Pre-recorded videos demonstrating use of key areas of CaliforniaCollegese.edu that educators can access at any time.
- <u>Subscribe to our mailing list</u> get important announcements about CaliforniaColleges.edu enhancements and other updates
- <u>CCGI Newsroom</u> see where our work has been featured by local, state and national media outlets, as well as numerous studies & reports that feature our approaches and impact



Platform Demonstration

Experience CaliforniaColleges.edu platform functionalities from the Educator perspective like you saw in the demonstration

Demo Account



12th Grade Account

User Name: counselor@demo.edu

Password: Pass12345



Educator Report Experience

Click on the Report Management section under the Manage Reports and select the "Financial Aid" report type. Then select the report titled "What is the status of FAFSA/California Dream Act Application launches CaliforniaColleges.edu?"

Once the report is generated scroll down to review the results. Student application statuses will appear under the FAFSA/Dream Act Status.

Track your student's college and career readiness by running rep then, run report. View report summary and drill down on individual links with the summary for more details. Drill down even further if you choose, by clicking on individual student names in the Student List tah and view their My Plans Have a report question FAFSA/Dream Act Status For students who launch Free Application for Federal Student Aid (FAFSA) or the California Dream Act Application (CADAA) from within their California Colleges.edu account and their account includes the Statewide Student Identifier (SSID), the California Student Aid Commission (CSAC) provides CaliforniaColleges.edu with . Not Launched: These students have not launched their FAFSA or California Dream Act Application from CaliforniaColleges.edu. Launched, but Submitted/Completed Not Verified: These students have launched their FAFSA or California Dream Act Application from California Colleges edu, but Submitted: These students have launched their FAFSA or California Dream Act Application from California Colleges edu and CSAC says the application is being processed or may be incomplete. If incomplete, the student will receive an email from the Department of Education asking him or her to correct the FAFSA form. Also if incomplete, the student's Student Aid Report (SAR) will not include an Estimated Family Contribution (EFC) and will indicate issues needing to be resolved. complete A completed EAESA has an Expected Family Contribution (EEC) and can be used to determine Cal Grant eligibility if the GPA is matched Status Launched, but Cash, Johnn Not Verified Senior, Samantha Not Launched Commander, Cobro 03/15/2022



Educator Report Experience

section under the Manage Reports and select the "Financial Aid" report type.
Then select the report titled "How are students progressing toward completing the financial aid modules?"

2

Once the report is generated scroll down to review the results. The report shows students' **progress** toward completing the financial aid modules.

Click on the **Report Management**

Summary

The following report shows students' progress toward completing the financial aid modules. Module statuses include "Not Started" when the module has not been started, "In Progress" when the module has been started, and "Completed" (which will appear as the date completed) when the module is finished.

The report shows only the modules to which students have access:

- . 6th through 10th graders have access only to the 6th to 10th grade module:
- 11th graders have access to the 6th to 10th grade module as well as the 11th grade modules:
- . 12th graders have access to all of the previous grades' modules as well as the 12th grade modules:

Use the grade level filter to view a specific grade level of students. Use the date filter to show module status differences between two dates (currently unregistered students appear in the unregistered or vegardless of dates selected; currently registered students who did not complete any modules during dates selected will appear as students who have not started any modules).

Status	Number of Students
Students who have not started any of the financial aid modules	25
Students who have started at least 1 of the financial aid modules	71
Students who have not started the 6th - 10th grade module	73
Students who have not started any of the 11th grade modules	55
Students who have not started any of the 12th grade modules	10
Students who have completed all of the financial aid modules	9
Unregistered	3

